



### What's Ahead

- Streaming Options and Technical Setup
- >>> One Source, One Platform
- One Source, Multiple Platforms
- >> Multiple Sources, Multiple Platforms
- Determining the Tech Setup Needs for Your Virtual Fundraising Event

## Think of this as your virtual event tech setup cheat sheet!

If the technical setup for a virtual event is keeping you from embracing the fundraising possibilities these campaigns can provide, then this guide is here to ease your tech fears. The setup needed for a virtual fundraising event can be as simple as your phone/computer or a bit more complex with added services that are both inexpensive and easy-to-use.

This guide will help you understand the technology platforms and services available, which options will best suit your event, and how they work together. Whether you'll be livestreaming, using prerecorded videos, or both, and using multiple presenters or a single host, our flowcharts provide a high level view of the technical setup in simple terms. The guide will set you down the path of knowing how to set up your tech to send you confidently down the road of a successful event.

## **Streaming Options**

Virtual events utilize livestreams, pre-recorded videos or a hybrid of both to connect with supporters and raise funds for your cause. Here are some pros and cons of each option.

#### **LIVESTREAMING**

#### Pros:

- + Creates an in-the-moment feeling
- + Can interact with your audience
- + Provide real-time fundraising updates

#### Cons:

- Less control over presentation and glitches

#### PRE-RECORDED

#### Pros:

- + More control over all production elements
- + Can unveil your event to appear "live"

#### Cons:

- Requires more effort upfront
- Can't provide real-time updates/shoutouts

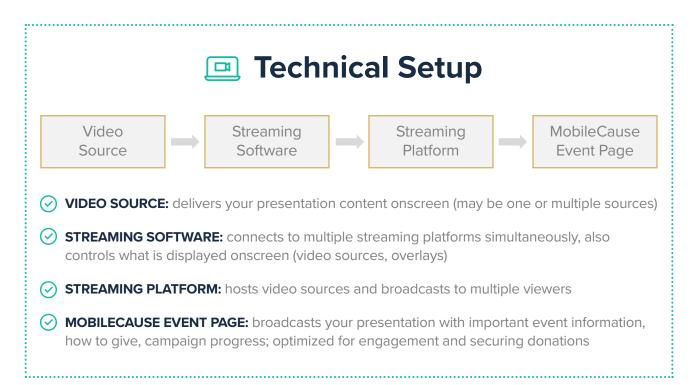
#### **HYBRID**

#### **Pros:**

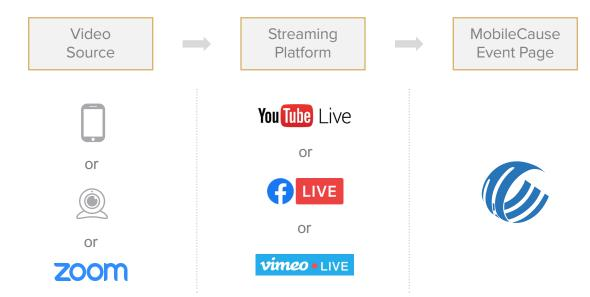
+ Control over presentations while benefiting from live elements

#### Cons:

More moving parts to manage

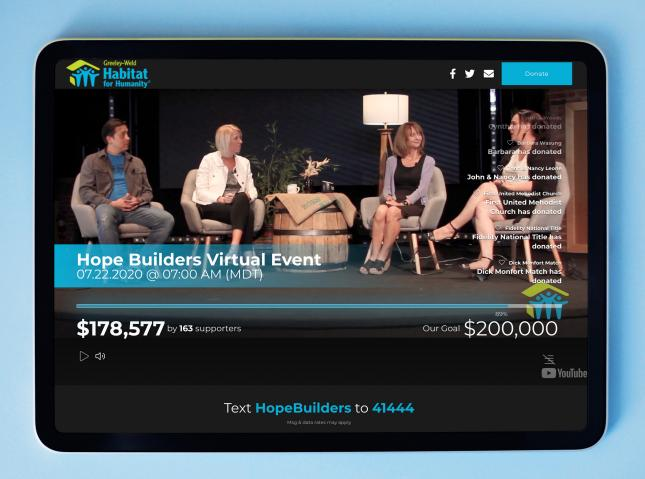


## **One Source, One Platform**

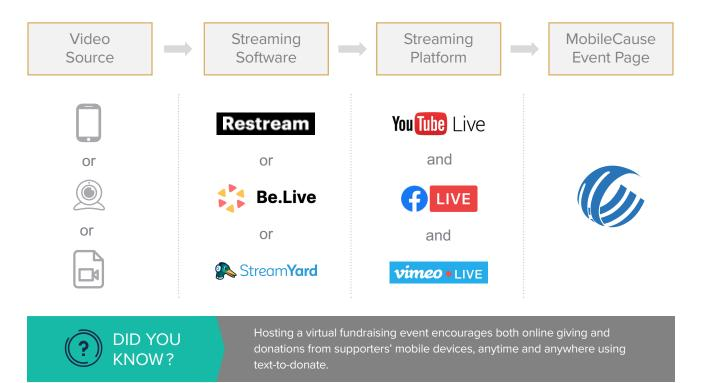




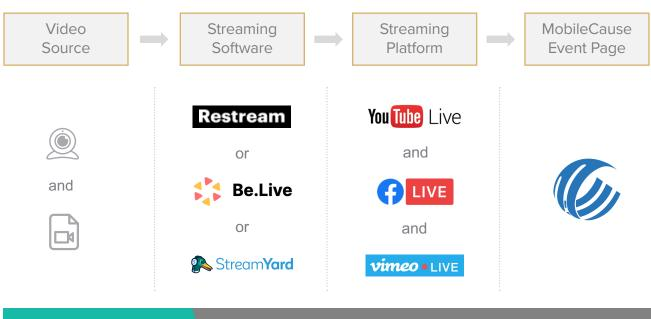
Showcasing your virtual fundraising event on an Event Page not only encourages viewing and replay, but also drives multiple calls-to-action and increases conversion rates.



### One Source, Multiple Platforms



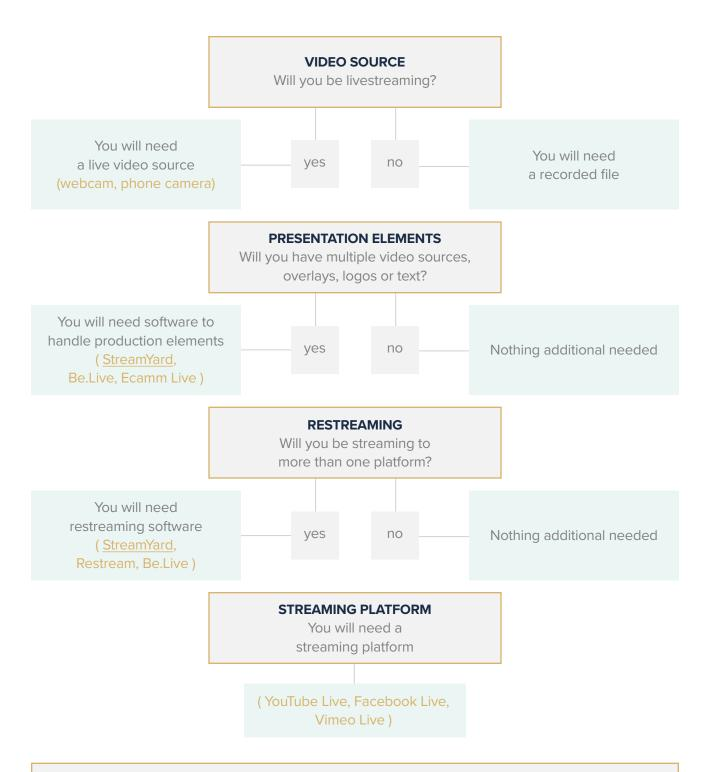
## **Multiple Sources, Multiple Platforms**



**DID YOU** 

KNOW?

# Determining the Tech Setup Needs for Your Virtual Fundraising Event



#### **MOBILE CAUSE EVENT PAGE**

Add the URL of a streaming platform to share your virtual event on the MobileCause Event Page and have your donation page, progress update, donor wall and more all in one easy-to-use web page.

We hope these easy-to-use flow charts help to clarify how you can put together the tech services and tools you'll need for a smooth running virtual event that helps expand reach and giving.

Please note, the information and diagrams provided are meant to provide an overview of technical setup options for virtual fundraising events. They do not represent every possible option or include a comprehensive list of services and service providers. It is up to your organization to understand the options and technology to determine which streaming options and service providers will work best for your needs and skill level. MobileCause does not recommend or setup the technical elements for virtual fundraising events.

#### **More Information**

For more information, resources, trainings and videos to support your <u>virtual fundraising events</u> and campaigns, please visit the MobileCause Knowledge Center.

